

GPU Teaching Kit

Accelerated Computing



Module 14 – Efficient Host-Device Data Transfer Lecture 14.3 - Overlapping Data Transfer with Computation

Objective

- To learn how to overlap data transfer with computation

- Asynchronous data transfer in CUDA
- Practical limitations of CUDA streams

Simple Multi-Stream Host Code

```
cudaStream_t stream0, stream1;
cudaStreamCreate(&stream0);
cudaStreamCreate(&stream1);
```

float *d_A0, *d_B0, *d_C0; // device memory for stream 0
float *d_A1, *d_B1, *d_C1; // device memory for stream 1

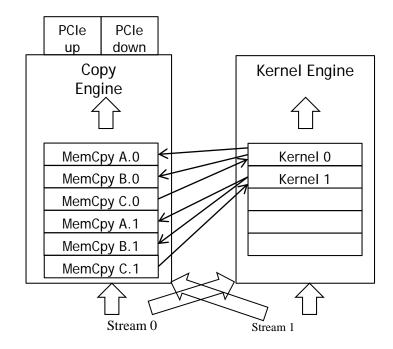
// cudaMalloc() calls for d_A0, d_B0, d_C0, d_A1, d_B1, d_C1 go here



Simple Multi-Stream Host Code (Cont.)

```
for (int i=0; i<n; i+=SegSize*2) {
    cudaMemcpyAsync(d_A0, h_A+i, SegSize*sizeof(float),..., stream0);
    cudaMemcpyAsync(d_B0, h_B+i, SegSize*sizeof(float),..., stream0);
    vecAdd<<<SegSize/256, 256, 0, stream0>>>(d_A0, d_B0,...);
    cudaMemcpyAsync(h_C+i, d_C0, SegSize*sizeof(float),..., stream0);
    cudaMemcpyAsync(d_A1, h_A+i+SegSize, SegSize*sizeof(float),..., stream1);
    cudaMemcpyAsync(d_B1, h_B+i+SegSize, SegSize*sizeof(float),..., stream1);
    vecAdd<<<SegSize/256, 256, 0, stream1>>>(d_A1, d_B1, ...);
    cudaMemcpyAsync(d C1, h C+i+SegSize, SegSize*sizeof(float),..., stream1);
```

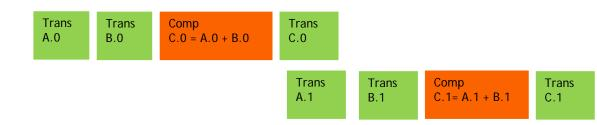
A View Closer to Reality



Operations (Kernel launches, cudaMemcpy() calls)

Not quite the overlap we want in some GPUs

- C.0 blocks A.1 and B.1 in the copy engine queue





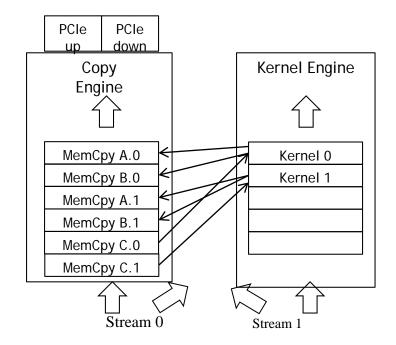
Better Multi-Stream Host Code

```
for (int i=0; i<n; i+=SegSize*2) {
    cudaMemcpyAsync(d_A0, h_A+i, SegSize*sizeof(float),..., stream0);
    cudaMemcpyAsync(d_B0, h_B+i, SegSize*sizeof(float),..., stream0);
    cudaMemcpyAsync(d_A1, h_A+i+SegSize, SegSize*sizeof(float),..., stream1);
    cudaMemcpyAsync(d_B1, h_B+i+SegSize, SegSize*sizeof(float),..., stream1);</pre>
```

```
vecAdd<<<SegSize/256, 256, 0, stream0>>>(d_A0, d_B0, ...);
vecAdd<<<SegSize/256, 256, 0, stream1>>>(d_A1, d_B1, ...);
```

```
cudaMemcpyAsync(h_C+i, d_C0, SegSize*sizeof(float),..., <a href="stream">stream</a>);
cudaMemcpyAsync(h_C+i+SegSize, d_C1, SegSize*sizeof(float),..., <a href="stream1">stream1</a>);
```

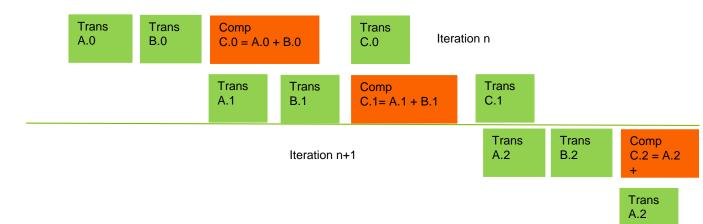
C.0 no longer blocks A.1 and B.1



Operations (Kernel launches, cudaMemcpy() calls)

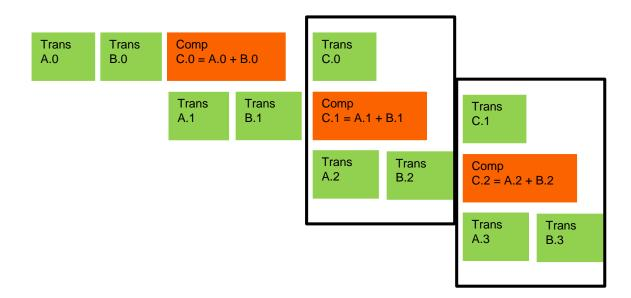
Better, not quite the best overlap

- C.1 blocks next iteration A.0 and B.0 in the copy engine queue



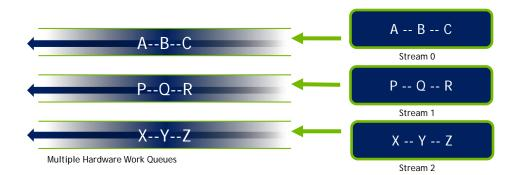
Ideal, Pipelined Timing

 Will need at least three buffers for each original A, B, and C, code is more complicated (see Lab assignment description)



Hyper Queues

- Provide multiple queues for each engine
- Allow more concurrency by allowing some streams to make progress for an engine while others are blocked



Wait until all tasks have completed

- cudaStreamSynchronize(stream_id)
 - Used in host code
 - Takes one parameter stream identifier
 - Wait until all tasks in a stream have completed
 - E.g., cudaStreamSynchronize(stream0)in host code ensures that all tasks
 in the queues of stream0 have completed

- This is different from cudaDeviceSynchronize()
 - Also used in host code
 - No parameter
 - cudaDeviceSynchronize() waits until all tasks in all streams have completed for the current device





GPU Teaching Kit

Accelerated Computing





The GPU Teaching Kit is licensed by NVIDIA and the University of Illinois under the <u>Creative Commons Attribution-NonCommercial 4.0 International License.</u>